HONEY MODULE TSM-PD05

60 CELL MULTICRYSTALLINE MODULE

270-285W **POWER OUTPUT RANGE**

17.4% **MAXIMUM EFFICIENCY**

0/+5W **POSITIVE POWER TOLERANCE**

Founded in 1997, Trina Solar is the world's leading comprehensive solutions provider for solar energy. We believe close cooperation with our partners is critical to success. Trina Solar now distributes its PV products to over 60 countries all over the world. Trina Solar is able to provide exceptional service to each customer in each market and supplement our innovative, reliable products with the backing of Trina Solar as a strong, bankable partner. We are committed to building strategic, mutually beneficial collaboration with installers, developers, distributors and other partners

Comprehensive Product And System Certificates

ISO 9001: ISO 14001: IS014064

IEC61215/IEC61730/UL1703/IEC61701/IEC62716 Quality Management System Environmental Management System Greenhouse Gas Emissions Verification OHSAS 18001: Occupational Health and Safety Management System





Excellent low light performance on cloudy days, mornings and evenings

- Advanced surface texturing
- Back surface field
- Selective emitter



Maximize Limited Space

- 60-cell module power output up to 285 W
- Up to 174 W/m² power density

Highly reliable due to stringent quality control

- All modules have to pass electroluminescence (EL) inspection
- Over 30 in-house tests (UV, TC, HF, and many more)
- In-house testing goes well beyond certification requirements
- PID resistant
- 1000 V UL/1000 V IEC certified

Certified to withstand challenging environmental conditions

- 130 km/h wind load (2400 Pa)
- 900 kg snow load per module (5400 Pa)
- 35 mm hail stones at 97 km/h
- Ammonia resistance
- Salt mist resistance
- Resistance to sand and dust abrasion

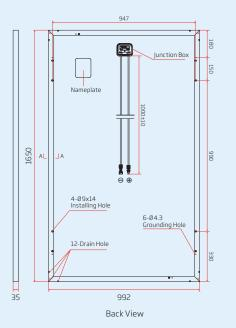


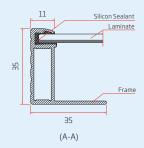
Honey

TSM-PD05

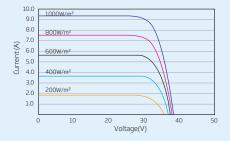
DIMENSIONS OF PV MODULE TSM-PD05

(unit: mm)

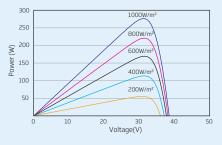




I-V CURVES OF PV MODULE (280W)



P-V CURVES OF PV MODULE (280W)





ELECTRICAL DATA @ STC	TSM-270 PD05	TSM-275 PD05	TSM-280 PD05	TSM-285 PD05
Peak Power Watts-PMAX (Wp)*	270	275	280	285
Power Output Tolerance-P _{MAX} (W)	0/+5	0/+5	0/+5	0/+5
Maximum Power Voltage-V _{MPP} (V)	30.9	31.1	31.4	31.6
Maximum Power Current-I _{MPP} (A)	8.73	8.84	8.92	9.02
Open Circuit Voltage-Voc (V)	37.9	38.1	38.2	38.3
Short Circuit Current-Isc (A)	9.22	9.32	9.40	9.49
Module Efficiency η _m (%)	16.5	16.8	17.1	17.4

STC: Irradiance 1000 W/m², Cell Temperature 25 °C, Air Mass AM1.5 * Measuring tolerance: $\pm 3\%$

ELECTRICAL DATA @ NOCT	TSM-270 PD05	TSM-275 PD05	TSM-280 PD05	TSM-285 PD05
Maximum Power-P _{MAX} (Wp)	200	204	208	211
Maximum Power Voltage-UMPP (V)	28.6	28.8	29.0	29.2
Maximum Power Current-IMPP (A)	7.00	7.09	7.15	7.23
Open Circuit Voltage-Uoc (V)	35.1	35.3	35.4	35.5
Short Circuit Current-Isc (A)	7.44	7.52	7.59	7.66

NOCT: Irradiance at 800 W/m², Ambient Temperature 20 °C, Wind Speed 1 m/s.

MECHAN	ICAL DATA

Solar Cells	Multicrystalline 156.75 × 156.75 mm
Cell Orientation	60 cells (6 x 10)
Module Dimensions	1650 × 992 × 35 mm
Weight	18.6 kg
Glass	3.2 mm, high transparency, AR coated and heat tempered solar glass
Backsheet	White
Frame	Silver Anodized Aluminium Alloy
J-Box	IP 67 or IP 68 rated
Cables	Photovoltaic Technology Cable 4.0mm², 1000 mm
Connector	EU Countries: 28 MC4 / UTX / TS4, Non-EU Countries: 28 QC4 / TS4

TEMPERATURE RATINGS

Nominal Operating Cell Temperature (NOCT)	44°C(±2K)
Temperature Coefficient of PMAX	- 0.41%/K
Temperature Coefficient of Voc	- 0.32%/K
Temperature Coefficient of Isc	0.05%/K

WARRANTY

10 year Product Workmanship Warranty
25 year Linear Performance Warranty
(Please refer to product warranty for details)

PACKAGING CONFIGURATION

Modules per box:	30 pieces
Modules per 40' container:	840 pieces

MAXIMUM RATINGS

Operational Temperature	-40 to +85°C
Maximum System Voltage	1000 V DC (IEC) 1000 V DC (UL)
Max Series Fuse Rating*	15 A
Mechanical Load	5400 Pa
Wind Load	2400 Pa

* DO NOT connect fuse in combiner box with two or more strings in parallel connection

TSM_EN_2017_B

CAUTION: READ SAFETY AND INSTALLATION INSTRUCTIONS BEFORE USING THE PRODUCT.

© 2017 Trina Solar Limited. All rights reserved. Specifications included in this datasheet are subject to change without notice. www.trinasolar.com